

CRAFTSMAN ROTARY LAWN MOWER - - MODEL NUMBER 917.370680

KEY NO.	PART NO.	DESCRIPTION	KEY NO.	PART NO.	DESCRIPTION		PART NO.	DESCRIPTION
1	427615X479	Upper Handle	32	419944	Latch, Mulcher Door	56	17411312	Screw, Hex Washer Head
2	438385	Cable, Engine Zone Control /	33	423358	Mulcher Door			#13 x 3/4
		Rear Door Prop	34	419946X615	Pivot Bracket	57	155377	Nut, Hex 3/8-16
3	429930X004	Bracket, Upstop	35	431131	Kit, Wheel Adjuster, Rear, RH	58	437517X479	Bar, Handle, Lower
4	145006	Guide, Cable			(Includes Red Knob & Pushnut)	59	191574	Handle Bolt
5	66426	Wire Tie	36	175735	Hinge Bracket Assembly	62	431913X004	Belt Retainer
6	182398	Handle Knob, Star	38	419942X428	Discharge Deflector	63	178848	Screw #10-16 x 5/8
7	750634	Screw #10-24 x 1/2	39	442470X479	Handle Bracket, LH	64		Engine, Briggs & Stratton,
8	427612X428	Control Bar	40	428526X479	Handle Bracket, RH			Model Number 128T02-
9	430657	Rear Door Assembly	41	150406	1 0,		197480	1270-B1 (See Breakdown)
11	425575	Hairpin, Door/Handle Pivot	andio i ivot	193000		65		O-Ring
12	189713X428	Handle Knob, Standard	43	191730	Nut, Hex, Nylock	68	431134	Kit, Wheel Adjuster, Rear,
<u>ფ</u> 13	437516	Plug, Lower Handle Bar	44	431558	Kit, Lawn Mower Housing			LH (Includes Red Knob
17	427120X428	Rear Baffle	45	175650	Rod, Hinge			and Pushnut)
18	132004	Keps Locknut 1/4-20	46	421782	Blade Adapter / Pulley	83	750097	Screw, Hex Washer Head
19	194788	Rope Guide	47	421825	Blade, 22"	84	428124	Fastener, Push
20	429157	Rear Skirt	48	851074	Washer, Hardened	85	429801X004	Mounting Bracket, Skirt
21	419949	Spring, Rear Door, LH, Black	49	850263	Washer, Helical	96	197991 439068	Clip, Cable Owner's Manual.
22	141841	Screw, Panhead, Torx #20	50	851084	Screw, Machine, Hex Head		439066	
24	419948	Spring, Rear Door, RH, Grey			3/8-24 x 1-3/8 Grade 8	۸		English/Spanish
25	409149	Nut, Hex, Flanged	51	430599	Front Baffle			ries not included with mower:
26	419945	Screw, Door/Handle Pivot	52	404763	Decal, Danger		71 33623	Gas Can
27	431880X460	Wheel & Tire Assembly, Rear	53	17000510	Screw, Hex Head		74 00500	(2.5 Gallon Container)
28	72270505	Bolt, Carriage 5/16-18 x 5/8	54	88348	Washer, Flat		71 33500	Fuel Stabilizer
30	413808	Nut, Push	55	191730	Nut, Hex, Flanged 1/4-20		71 33000	SAE 30W Oil
31	419407X615	Selector Knob						(20 Ounce Bottle)

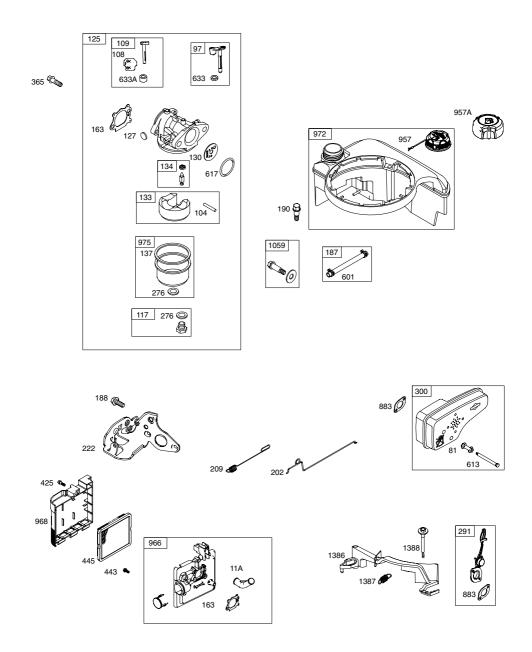
CRAFTSMAN ROTARY LAWN MOWER - - MODEL NUMBER 917.370680 81 82 1[']7 18

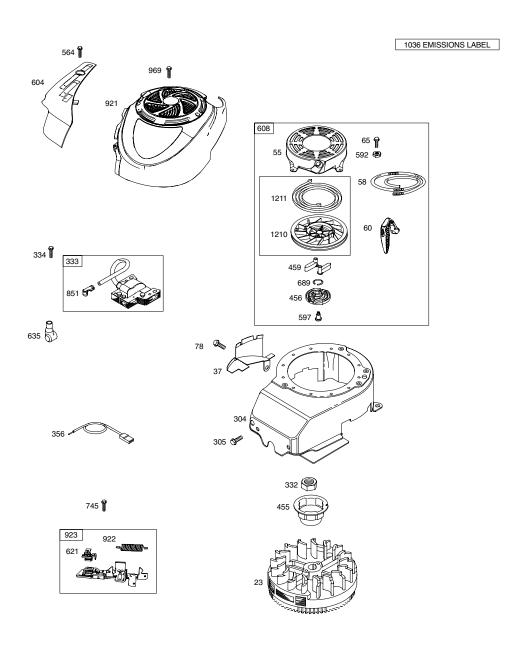
KEN DADE

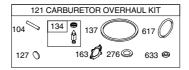
CRAFTSMAN ROTARY LAWN MOWER - - MODEL NUMBER 917.370680

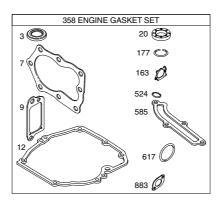
KEY NO.	PART NO.	DESCRIPTION	KEY NO.	PART NO.	DESCRIPTION
1	439452	Cable, Drive Control	32	194018	Drive Pulley
7	194185X615	Control Bar, Drive	33	196853	V-Belt
11	194231X460	Wheel & Tire Assembly, Front	35	431124	Kit, Wheel Adjuster, Front, LH
12	12000058	E-Ring			(Includes Red Knob and Pushnut)
13	403849	Pinion	36	424741	Gear Case Assembly, Complete
14	189403	Dust Cover	38	191730	Locknut, Hex 1/4-20
15	404845	Pawl, Drive	40	406558	Spring
16	67725	Washer, Flat 3/8	41	431121	Kit, Wheel Adjuster, Front, RH
17	413808	Nut, Push			(Includes Red Knob and Pushnut)
18	419345X615	Selector Knob	54	439330	Grassbag
25	430458X004	Belt Keeper	57	419951	Frame, Grassbag
26	163409	Screw, Hi-Lo Thread #12 x 5/8	80	421114	Water Washout Assembly
27	175262	Pan Head Tapping Screw #10-24 x 2-3/4	81	419735	Fitting, Water Washout
28	421094	Drive Cover	82	415585	Washer, Lock, Internal Tooth
29	409148	Locknut, Hex	83	415586	Locknut, Hex, with O-Ring

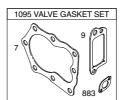
KEV DARE











Engine Power Rating Information

The gross power rating for individual gas engine models is labeled in accordance with SAE (Society of Automo-tive Engineers) code J11940 (Small Engine Power & Torque Rating Procedure), and rating performance has been obtained and corrected in accordance with SAE J1995 (Revision 2002-5). Actual gross engine power will be lower and is affected by, among other things, ambient operating conditions and engine-to-engine variability. Given both the wide array of products on which engines are placed and the variety of environmental issues applicable to operating the equipment, the gas engine will not develop the rated gross power when used in a given piece of power equipment (actual "on-site" or net horsepower). This difference is due to a variety of factors including, but not limited to, accessories (air cleaner, exhaust, charging, cooling, carburetor, fuel pump, etc.), application limitations, ambient operating conditions (temperature, humidity, altitude), and engine-to-engine variability. Due to manufacturing and capacity limitations, Briggs & Stratton may substitute an engine of higher rated power for this Series engine.

KEY NO.	PART NO. I	DESCRIPTION	KEY NO.	PART NO.	DESCRIPTION
1 2	697322 399269	Cylinder Assembly Kit-Bushing / Seal	28	499423	Pin-Piston (Used Before Code Date 09041700).
3	299819s	(Magneto Side) Seal-Oil (Magneto Side)	29	797306	Rod-Connecting (Used After Code Date 09041600).
4	493279	Sump-Engine		499424	Rod-Connecting
5	691160	Head-Cylinder			(Used Before Code Date
7	692249	Gasket-Cylinder Head			09041700).
8	695250	Breather Assembly Gasket-Breather	32	691664	Screw (Connecting Rod)
9 10	699472 691125	Screw (Breather Assembly)	32A	695759	(Short) Screw (Connecting Rod)
11	691781	Tube-Breather	02/1	000700	(Long)
11A	691923	Tube-Breather	33	262651s	Valve-Exhaust
12	692232	Gasket-Crankcase	34	262652s	Valve-Intake
13	690912	Screw (Cylinder Head)	35	691270	Spring-Valve (Intake)
15	691680	Plug-Oil Drain	36	691270	Spring-Valve (Exhaust)
16	691450	Crankshaft (Includes Shim)	37	793756	Guard-Flywheel
20	399781s	Seal-Oil (PTO Side)	40	692194	Retainer-Valve
22	691092	Screw (Crankcase Cover / Sump)	43 45	691997 690548	Slinger-Governor / Oil Tappet-Valve
23	691987	Flywheel	46	691449	Camshaft
24	222698s	Key-Flywheel	48	792741	Short Block
25	797302	Piston Assembly (Standard	50	796703	Manifold-Intake
		Size) (Used After Code Date	51	796704	Gasket-Intake
		09041600).	54	691650	Screw (Intake Manifold)
	795429	Piston Assembly (Standard	55	691421	Housing-Rewind Starter
		Size) (Used Before Code	58	697316	Rope-Starter
		Date 09041700).	60	795426	Grip-Starter Rope
	797303	Piston Assembly	65	690837	Screw (Rewind Starter)
		(.020" Oversize) (Used After	78 81	691108	Screw (Flywheel Guard) Lock-Muffler Screw
	795430	Code Date 09041600). Piston Assembly (.020"	97	691740 696565	Shaft-Throttle
	700400	Oversize) (Used Before Code	104	691242	Pin-Float Hinge
		Date 09041700).	108	796708	Valve-Choke
26	797304	Ring Set (Standard Size)	109	796193	Shaft-Choke
		(Used After Code Date	117	694176	Jet-Main (Standard)
		09041600).	121	796612	Kit-Carburetor Overhaul
	795431	Ring Set (Standard Size)	125	796707	Carburetor
		(Used Before Code Date	127	694468	Plug-Welch
	707005	09041700).	130	696564	Valve-Throttle
	797305	Ring Set (.020" Oversize) (Used After Code Date	133	398187	Float-Carburetor
		09041600).	134 137	398188 796610	Kit-Needle/Seat Gasket-Float Bowl
	795432	Ring Set (.020" Oversize)	163	795629	Gasket-Air Cleaner
	700-102	(Used Before Code Date	177	691031	Seal-O Ring (Dipstick)
		09041700).	187	791766	Line-Fuel
27	691588	Lock-Piston Pin (Used			(Cut To Required Length)
		After Code Date 09041600).	188	693999	Screw (Control Bracket)
	691866	Lock-Piston Pin (Used Before	190	690940	Screw (Fuel Tank)
		Code Date 09041700).	202	691829	Link-Mechanical Governor
28	298909	Pin-Piston (Used After Code Date 09041600).	209 222	699056 795937	Spring-Governor (No Color) Bracket-Control

KEY NO.	PART NO.	DESCRIPTION	KEY NO.	PART NO.	DESCRIPTION
227	690783	Lever-Governor Control	718	690959	Pin-Locating
276	271716	Washer-Sealing	741	795755	Gear-Timing (Includes Shim)
287	690940	Screw (Dipstick Tube)	745	691648	Screw (Brake)
291	790830	Thermostat	847	692047	Dipstick/Tube Assembly
300	790828	Muffler	851	493880s	
304	790826	Housing-Blower	868	697338	Seal-Valve
305	691108	Screw (Blower Housing)	869	691155	Seat-Valve (Intake)
306	790836	Shield-Cylinder	870	690380	Seat-Valve (Exhaust)
307	690345	Screw (Cylinder Shield)	871	262001	Bushing-Valve Guide
332	690662	Nut (Flywheel)			(Exhaust Valve)
333	790817	Armature-Magneto		63709	Bushing-Valve Guide
334	691061	Screw (Magneto Armature)			(Intake Valve)
337	802592s	Plug-Spark	883	691881	Gasket-Exhaust
356	692390	Wire-Stop	921	796706	Cover-Blower Housing
358	794307	Gasket Set-Engine	922	692135	Spring-Brake
365	691688	Screw (Carburetor)	923	796136	Brake
404	690272	Washer (Governor Crank)	957	793606	Cap-Fuel Tank
425	690670	Screw (Air Cleaner Cover)	957A	692046	Cap-Fuel Tank
443	692523	Screw	1058	277039	Operator's Manual
		(Air Cleaner Primer Base)	1059	692311	Kit-Screw / Washer
445	491588s	Filter-Air Cleaner Cartridge			(Fuel Tank)
455	791960	Cup-Flywheel	1095	498528	Gasket Set-Valve
456	692299	Plate-Pawl Friction	1210	498144	Pulley / Spring Assembly
459	281505s	Pawl-Ratchet			(Pulley)
505	691251	Nut (Governor Control Lever)	1211	498144	Pulley / Spring Assembly
523	499621	Dipstick			(Spring)
524	692296	Seal- Dipstick Tube	966	795259	Base-Air Cleaner Primer
525	495265	Tube-Dipstick	968	692298	Cover-Air Cleaner
562	691119	Bolt (Governor Control Lever)	969	690700	Screw
564	698589	Screw (Control Cover)			(Blower Housing Cover)
584	697734	Cover-Breather Passage	972	699374	Tank-Fuel
585	691879	Gasket-Breather Passage	975	493640	Bowl-Fuel
592	690800	Nut (Rewind Starter)	1036		Label-Emissions (Available
597	691696	Screw (Pawl Friction Plate)			From any Briggs & Stratton
601	791850	Clamp-Hose (Green)			Authorized Dealer)
604	790703	Cover-Control	1329	128L02-0	1
608	497680	Starter-Rewind		270962	Repair Manual
613	790833	Screw (Muffler)	1386	790848	Vane-Air
615	690340	Retainer-Governor Shaft	1387	790849	Spring-Air Vane
616	698801	Crank-Governor	1388	790850	Screw (Air Vane)
617	270344s			398067	Spark Arrester
004	000010	(Intake Manifold)			(available accessory)
621	692310	Switch-Stop (Brake)	0 1		1 1160 16 10 101
633	691321	Seal-Choke / Throttle Shaft	Carbu	iretor Ove	rhaul Kit Key No. 121
COO A	000007	(Throttle Shaft)		- 011	Cat Kan Na 050
633A	693867	Seal-Choke / Throttle Shaft	⊨ngin	e Gasket	Set Key No. 358
605	CCEOO-	(Choke Shaft)	\/cl	Coolert C	ot
635	66538s	Boot-Spark Plug	valve	Gasket S	et Key No. 1095
684	690345	Screw	NOTE	. All ac	anant dimensions siven is LLC
600	601055	(Breather Passage Cover)	NOTE	:: All comp inches.	oonent dimensions given in U.S. 1 inch = 25.4 mm
689	691855	Spring-Friction		inches.	1 IIICH = 25.4 MM